WTAMU COLLEGE OF EDUCATION AND SOCIAL SCIENCES **DEGREE WITH ELEMENTARY EC-6 CERTIFICATION**

2015-2016

NAME ID# DATE

DEGREE BS MAJOR Interdisciplinary Studies CERTIFICATION Core Subjects; (Grades EC-6) TRACK ESL or Bilingual

TExES TESTS 160 & 291

NOTE: CHECK CURRENT REQUIREMENTS FOR ADMISSION/RETENTION IN TEACHER EDUCATION PROGRAM.

A. GENERAL EDUCATION (42 hours)	HRS	GRADE	D. TEACHING FIELD (39 hours)	HRS	GRADE
ENGL 1301 (10)	3		(Must make a "C" or better and a 2.75 combined wi	th sect	tion E)
COMM 1315 or 1318 or 1321 (10)	3		♦ ● EDEC 2383 Early Child Education		
MATH 1314,1316,1324,1325,1332,1350, 2412, or 2413 (20)	3		EDEC 3384 Curriculum & the Young Child		
ANSC 1319, BIOL 1406 or 1408; 1407 or 1409; 1411, 1413;	3		EDRD 3301 Teaching Reading	3	
CHEM 1405 or 1411, 1412; GEOL 1401 or 1403; 1402, 1404; PHYS 1401, 1402, 1411, 1412, 2425, 2426; PSES 1301, 1307 (30)	3		EDRD 3302 Reading Skills	3	
ANTH 2351, ENGL 2321, 2326, 2331, 2341, 2343; HIST 2311, 2323, 2372; PHIL 1301, 2374; SPAN 2311, 2312, 2313, 2315 (40)	3		EDRD 3304 Structured Literacy	3	
ARTS 1303,1304; DANC 2303, HUMA 1315, MUSI 1208 & 1209, MUSI 1306; or THRE 1310 (50)	3		EDRD 4302 Evaluation of Reading Performance	3	
HIST 1301, 1302, 2301, 2381 (60)	3		HUMA 3315 Fine Arts Fundamentals	3	
HIST 1301, 1302, 2301, 2381 (60)	3		MATH 1350 Fundamentals of Math I	3	
POSC 2305 (70)	3		MATH 1351 Fundamentals of Math II	3	
POSC 2306 (70)	3		MATH 3305 Elementary/Middle School Math & Tech	3	
AGBE 2317, COMM 2377, CRIJ 1301, ECON 2301, ECON 2302; PSYC 2301, SOCI 1301 (80)	3		NSCI 2371 Integrated Earth Science	3	
AGRI 2300, BIOL lab hrs (from Code 30), BUSI 1304, CHEM lab hrs (from Code 30), CIDM 1301 or CIDM 1315; CS 1301, ENGL 1101, 1302, 2311; FIN 1307, GEOL lab hrs	3		NSCI 2372 Integrated Biology	3	
(from Code 30), IDS 1071 (1-3 hours), PHIL 2303, PHYS labs hrs (from Code 30), Extra Math hrs (from Code 20), (Extra MUSI hr from Code 50) (90)	3		♦♦SES 3325 Program for Health & Wellness	3	
B. PROFESSIONAL DEVELOPMENT (21 hours)			E. REQUIRED ESL or BILINGUAL TRACK (9-15 hrs)		
(Must make a "C" or better and a 2.75 gpa combined wit	h secti	on C)	(Must make a "C" or better and a 2.75 gpa combined	with se	ection D)
▲EDPD 3340 Educational Foundations	3		ENGL 3311 or 4311	3	
EDPD 4340 Classroom Management	3		EDPD 4378 Language Development	3	
EDEL 4371 Math Methods	3		EDPD 4388 ESL Teaching Methods	3	
EDEL 4372 ELA/SS Methods	3				
EDEL 4381 Science Methods	3		OR		
EDEL 4344 Student Teaching	3		*SPAN 2311 or 2313	3	
EDEC 4342 Student Teaching	3		*SPAN 2312 or 2315	3	
			SPAN 4320	3	
C. OTHER DEGREE REQUIREMENTS (9 hours)			EDPD 4363 Bilingual Methods	3	
(Must make a "C" or better and a 2.75 gpa combined	with s	ection B)	EDPD 4378 Language Development	3	
EPSY 3341 Educational Psychology	3				
EPSY 3350 Children with Special Needs	3		*SPAN 1411 and SPAN 1412 are pre-reqs. If CLEP credit is		
▲ PSYC 2308 or PSYC 2314	3		for SPAN 2311 and 2312, 6 hours of Spanish courses must t taken.	be	
			DEGREE HOURS TOTAL: 120-126		

COURSES NOT COUNTED TOWARDS DEGREE:

The university reserves the right to change admission, curriculum and/or degree requirements, and certification requirements to comply with state and federal policy/laws/regulations. The student assumes full responsibility for meeting all university requirements and for keeping current with changes that may affect graduation and/or certification.

Students transferring to WTAMU fr	om a community college may	receive credit for one set of courses	, either &{EDUC} or && {	{TECA} (not both).
-----------------------------------	----------------------------	---------------------------------------	--	--------------------

TEXES TEST
PPR:
CONTENT:

	Hrs (a)	Hrs (c)	Hrs (e)	Gr Pts	GPA
TRANSFER					
WTAMU					
TOTAL					

Hrs Needed **Hrs Completed** Total Hrs

Grade Point Deficiencies		

Transfer & WT GPA combined must be a 2.75



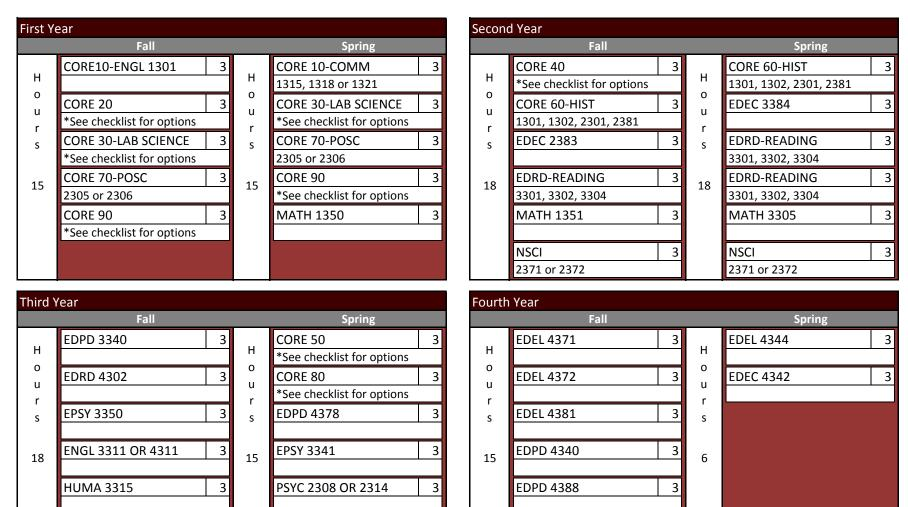
Generalist (Grades EC-6) Certification - ESL Track

Advising Services Department of Education Bachelor of Science Degree BS.EC-6.GENLIST.EDE

3

Degree Plan Total Hours: 120

Major Code: 820



DISCLAIMER: This curriculum guide should be used in conjunction with the corresponding degree checklist for general planning purposes only. The degree checklist (later a student's official degree plan) should be referred to as the comprehensive list of all courses required for the degree. An official degree plan is required after completing 45 hours. Students should always seek the advice of their academic adviser before scheduling classes.

* See checklist for options. Core 90: Lab hours for 4-hour Core 30 (science) courses and extra hour from 4-hour Core 20 (math) courses must be counted in Core 90.

SES 3325

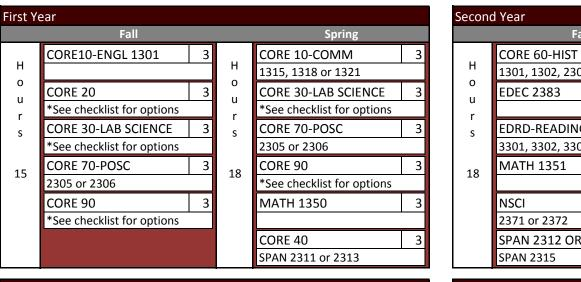


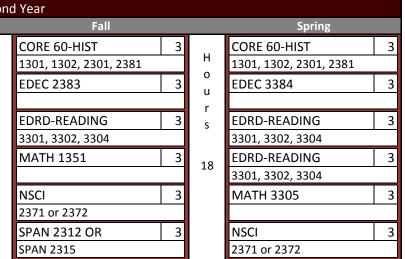
Generalist (Grades EC-6) Certification - Bilingual Track

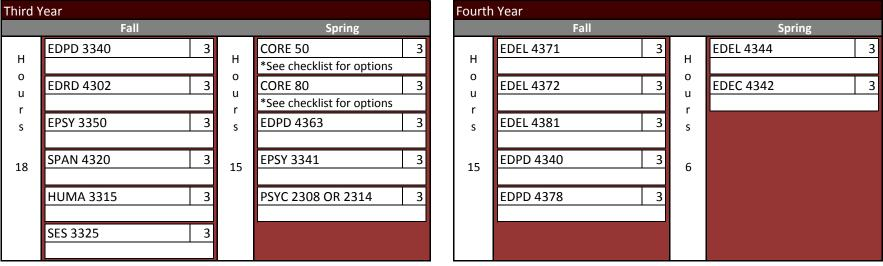
Advising Services Department of Education Bachelor of Science Degree BS.EC-6.GENLIST.EDE

Degree Plan Total Hours: 123

Major Code: 820







DISCLAIMER: This curriculum guide should be used in conjunction with the corresponding degree checklist for general planning purposes only. The degree checklist (later a student's official degree plan) should be referred to as the comprehensive list of all courses required for the degree. An official degree plan is required after completing 45 hours. Students should always seek the advice of their academic adviser before scheduling classes.

* See checklist for options. Core 90: Lab hours for 4-hour Core 30 (science) courses and extra hour from 4-hour Core 20 (math) courses must be counted in Core 90.